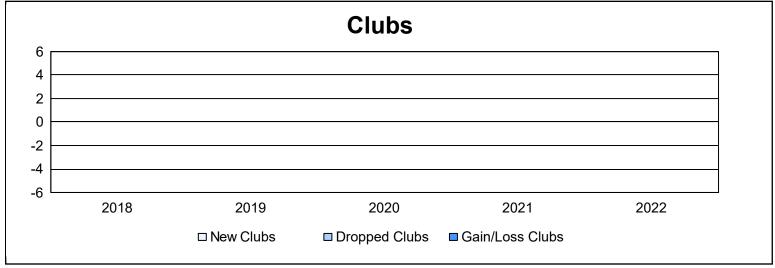
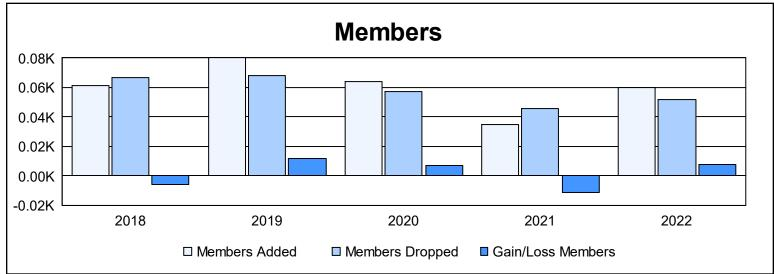
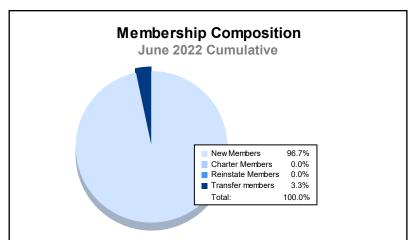
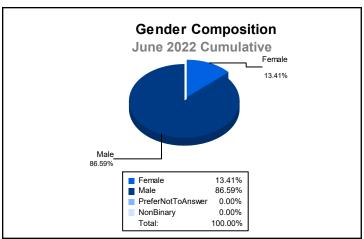
District 111BO As of June 2022 Cumulative

Year	New Clubs	Dropped Clubs	Gain/ Loss Clubs	New Members	Charter Members	Reinstate Members	Transfer Members	Total Member Added	Total Members Dropped	Gain/ Loss Members
2017-2018	0	0	0	57	0	1	3	61	67	-6
2018-2019	0	0	0	76	0	3	1	80	68	12
2019-2020	0	0	0	59	0	0	5	64	57	7
2020-2021	0	0	0	33	0	0	2	35	46	-11
2021-2022	0	0	0	58	0	0	2	60	52	8
Average	0	0	0	57	0	1	3	60	58	2









MBR0065 Page 2 of 2 4/10/2023 8:12:34AM